EQUITON[®] | Income and Development Fund

As at April 1, 2025

The Equiton Real Estate Income and Development Fund Trust (The "Fund") is a private real estate investment trust (REIT) that provides access to a diversified portfolio of institutional grade real estate assets including income producing (commercial/ industrial/lending) as well as development projects. Consecutive months positive returns Since Fund Inception As at April 1, 2025

FUND DETAILS

Investment Type: Limited Partnership/Mutual Fund Trust

Unit Price: \$10.00

Minimum Initial Investment: \$25,000

Minimum Subsequent Investment: \$5,000

Monthly liquidity: 15th of every month (With restrictions)*

Targeted Annual Net Return: 12% - 16% (over 10-year period)

*Refer to the Offering Memorandum for full details

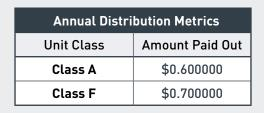
FUND STRATEGY

Allow investors to benefit from a portfolio of assets that are diversified across real estate's core investment categories:

- Actively manage a portfolio that is diversified across income-producing real estate assets (properties and lending) and development projects
- Manage risk across multiple asset classes
- Deploy capital and reposition assets to enhance value

KEY FUND BENEFITS









INVESTMENT CATEGORIES

Development Projects



- Subdivisions
- Mid & high-rise buildings
- Commercial

THE PORTFOLIO

Income-Producing Commercial Properties

1960-1980 Hyde Park Rd, London, ON 710 Woolwich St, Guelph, ON Total Retail Space: 26,198 sq. ft. Average Net Rent: \$33.08 psf Average Remaining Lease Term: Approx. 5.95 years Net Operating Income: \$114,600 as at February 28, 2025 Occupancy Rate: 94%





Mortgage Loans: As at February 28, 2025 Loan Amount \$5,200,000 Weighted Average Interest Rate 6.80%

Active Development Projects

Marquis Modern Towns 708 Woolwich St, Guelph, ON



A well-situated multi-residential development project in North Guelph with 96 proposed upscale modern townhomes. Townhomes will be sold rather than rented to maximize revenue potential and will provide much-needed residential housing.

Estimated Completion Value: \$61M^1

Vicinity Condos Trust 875 The Queensway, Toronto, ON



A multi-phase development project of an 11-storey mid-rise condo featuring high-quality amenities in a highly desirable area. Planned to consist of 152 residential units for sale and nearly 2,500 sq. ft. of commercial space. The Fund has an ~9% interest in this project.

Estimated Completion Value: \$155M^

Concepts/images are proposed or for illustrative purposes. Subject to change. ^ Current estimated total completion value.

¶ Estimated completion value reflects the transfer of the retail store to the income-producing commercial property portfolio in the Fund.

Sandstones Condo Trust 2257 Kingston Rd, Toronto, ON



A multi-phase development project of a modern 13-storey mid-rise condo featuring lake views, close to downtown Toronto. Planned to consist of ~300 residential units for sale and 11,500 sq. ft. of commercial space. The Fund has an ~11% interest in this project.

Estimated Completion Value: \$285M^

Concepts/images are proposed or for illustrative purposes. Subject to change. ^ Current estimated total completion value.

TEN99 Broadview Trust 1099 Broadview Ave, Toronto, ON



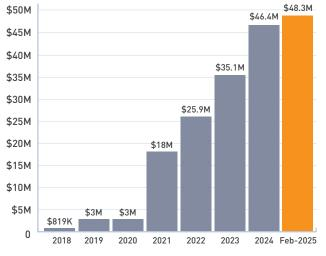
A multi-phase development project featuring a contemporary 12-storey mid-rise condo, located just minutes from Rosedale and Greektown. The plan includes ~350 residential units for sale and ground floor commercial space. The Fund has an ~10% interest in this project.

Estimated Completion Value: \$386M^

FUND STATS

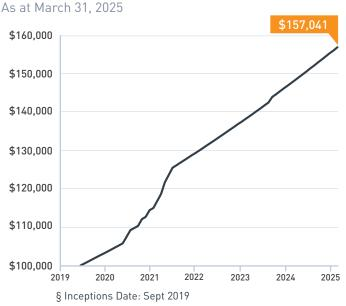
Assets Under Management*

As at February 28, 2025



AUM numbers are preliminary and subject to change based on audited financial statements.

\$100,000 Invested in Class A DRIP Since Inception[§]



Net Calendar Returns (%)							
Fund Series	2019	2020	2021	2022	2023	2024	2025 YTD
Class A - DRIP	6.31ª	9.84	14.30	6.30	6.85	6.30	1.52
Class F - DRIP	-	13.61 ^b	15.46	7.38	8.03	7.38	1.77

a) Annualized returns - Not a full calendar year (September 2019 - December 2019).
b) Annualized returns - Not a full calendar year (June 2020 - December 2020).

Net Trailing Returns (%)								
Fund Series	1 Month	3 Months	6 Months	1 Year	2 Year	3 Year	5 Year	SI‡
Class A - DRIP	0.52	1.52	3.09	6.28	6.57	6.48	8.67	8.42
Class F - DRIP	0.61	1.77	3.61	7.37	7.70	7.60	-	9.88

‡ Since Class A DRIP inception September 2019 and for Class F DRIP inception June 2020

Selling Fee Options and FundSERV Codes									
	Trust Unit Class								
		Class A	Class F	Class I - Series 1					
	OPT 1: Deferred Sales Charge+	OPT 2: Low Load+	OPT 3: Front Load	Fee Based	Institutional				
Commission	Up front – 8% of subscription price	Up front – 4% of subscription price	Negotiated with investor	N/A	N/A				
Trailer	N/A	0.75% per annum	1.00% per annum	N/A	N/A				
Redemption Schedule	Redeemed In: 1st Year - 9.00% 2nd Year - 8.50% 3rd Year - 7.00% 4th Year - 6.00% 5th Year - 5.00% After 5th Year - 0.00%	Redeemed In: 1 st 18 mos 5.00% 2 nd 18 mos 4.00% After 36 mos 0.00%	Redeemed In: 1 st 6 mos., a Short- Term Trading Fee - 4.00%	Redeemed In: 1 st 6 mos., a Short- Term Trading Fee - 4.00%	Redeemed In: 1 st 6 mos., a Short- Term Trading Fee - 4.00% or determined based on negotiation and agreement between a Subscriber and the Trust.				
FundSERV Codes	EQP 301	EQP 303	EQP 305	EQP 307	EQP 309				
Redemption Policy	Monthly: 15th of each month, 30 days' notice, with restrictions.								
DRIP	Reinvest distributions and receive a 2% bonus.								

Commissions

• Up-front commissions are based on the book value of units and processed in the month of acquisition.

• Trailer commissions are based on the market value of units and are processed monthly.

Additional Information

- Available to accredited and eligible investors across Canada.
- Offering documents and marketing materials in

Investor Services

Advisors can contact Investor Services for assistance at investors@equiton.com or (289) 337-8103.

Please send completed subscription documents to agreements@equiton.com

Equiton

1111 International Blvd., Suite 500 Burlington, ON L7L 6W1

www.equiton.com

+ Assets Under Management includes cash, investment properties, property purchase deposits, and loan receivables.

IMPORTANT INFORMATION: This communication is for information purposes only and is not, and under no circumstances is to be construed as, an invitation to make an investment in Equiton Real Estate Income and Development Fund Trust (The "Fund") or with Equiton Capital Inc. Investing in the Fund's Units involves risks. There is currently no secondary market through which the Fund Units may be sold and there can be no assurance that any such market will develop. A return on an investment in Fund Units is not comparable to the return on an investment in a fixed-income security. The recovery of an initial investment is at risk, and the anticipated return on such an investment is based on many performance assumptions. Although the Fund intends to make distributions of its cash to Unitholders, such distributions may be reduced or suspended. The actual amount distributed will depend on numerous factors, including the Fund's financial performance, debt covenants and obligations, interest rates, working capital requirements and future capital requirements. In addition, the market value of the Fund Units may decline if the Fund is unable to meet its cash distribution targets in the future, and that decline may be material.

Recipients of this document who are considering investing in the Fund are reminded that any such purchase must not be made on the basis of the information contained in this document but are referred to the Confidential Offering Memorandum, provided to you by the Fund ("Offering Memorandum"). A copy of the Offering Memorandum may be obtained upon request made to the attention of Equiton Capital Inc. It is important for an investor to consider the particular risk factors that may affect the industry in which it is investing and therefore the stability of the distributions that it receives. The risks involved in this type of investment may be greater than those normally associated with other types of investments. Please refer to the Offering Memorandum for a further discussion of the risks of investing in the Fund. **PAST PERFORMANCE MAY NOT BE REPEATED.** Investing in the Fund Units can involve significant risks and the value of an investment may go down as well as up. There is no guarantee of performance. Only investors who do not require immediate liquidity of their investment should consider a potential purchase of Units.

DISCLAIMER: All information contained herein, while obtained from sources which are believed to be reliable, is not guaranteed as to its accuracy or completeness. It is important for an investor to consider the particular risk factors that may affect the industry in which it is investing and therefore the stability of the distributions that it receives. The risks involved in this type of investment may be greater than those normally associated with other types of investments. Please refer to the Offering Memorandum for a further discussion of the risks of investing in the Fund.